Species diversity of Odonata in Mimbilisan Protected Landscape, Misamis Oriental, Philippines

Kate Anne M. Ramos¹, Olga M. Nuňeza^{1*}, Reagan Joseph T. Villanueva²

¹Department of Biological Sciences, College of Science and Mathematics, MSU-Iligan Institute of Technology, Andres Bonifacio Avenue, Tibanga, Iligan City, 9200 Philippines ²Southern Philippines Medical Center, Davao City, Philippines

(Received: February 24, 2020; Revised: May 26, 2020; Accepted: July 05, 2020)

ABSTRACT

The sensitivity of Odonata to changing ecological conditions makes this group an effective indicator of aquatic and terrestrial health. The present study aimed to determine the species diversity and endemism of Odonata in Mimbilisan Protected Landscape. Sampling activity was conducted on July 18 to 28, 2017, using sweep-netting and handpicking methods in two forested sites and one riparian site. One hundred seventy-six individuals comprising 27 species under 10 families and 18 genera of Odonata were documented. Overall, endemism was recorded at 62.96%, including five species exclusive to Mindanao Island. *Orthetrum pruinosum clelia* and *Risiocnemis appendiculata* were the most abundant dragonfly and damselfly species, respectively. Findings also revealed highest species richness (S=24) and diversity (H'=2.732) in the forest stream (riparian site). Even distribution of species was observed in all sampling sites. Human-made disturbances were observed in the area. High level of endemism and moderate diversity of Odonata indicate that Mimbilisan Protected Landscape is a healthy area and conservation measures need to be sustained.

Key words: Damselfly, Dragonfly, Endemic, Mindanao, Riparian

INTRODUCTION

Odonata, which comprises dragonflies (suborder Anisoptera) and damselflies (suborder Zygoptera) (Garrison *et al.*, 2006), is one of the well-known and most attractive insect orders (Rathod *et al.*, 2012; Acharjee & Karzee, 2016). While dragonflies are distinguished by larger body size and wings spread outward to the sides, damselflies have thinner bodies with wings folded when at rest (Bybee *et al.*, 2016). Individuals in this insect order have no pupal form (Koskinen, 2015), and their larval and adult forms are predaceous (Subramanian, 2005). Male and female Odonata engage in a "copulatory wheel" during reproduction (Sánchez-Herrera and Ware, 2012).

In terms of ecological importance, Odonata is sensitive to changes in the habitat and climate (Narender et al., 2016). It is highly habitat-specific in larval and adult stages (Saha, 2017) since different species have different ecological requirements to survive, grow, and reproduce (McPeek, 2008). Odonata utilizes a wide range of flowing and stagnant water bodies as habitats for the larval form and also littoral, riparian, and upland areas for maturation, mating, and foraging (Kannagi et al., 2016). Catling (2005) reported that increasing the quality of water through the series of ponds in a sewage lagoon system increases both the number of individuals and species of dragonflies compared to ponds receiving wastewater. Hence, Odonata is excellent in indicating the health of aquatic and terrestrial ecosystems (Moore, 1997).

A total of 5,680 species of Odonata, distributed in all continents except Antarctica, are documented, of which 2,941 species in 12 families belong to suborder Anisoptera while 2,739 species in 19 families are under suborder Zygoptera (Silsby, 2001; Kalkman *et al.*, 2008). However, many Odonata species are threatened (Clausnitzer *et al.*, 2009) due to habitat loss and fragmentation (Raebel *et al.*, 2011), increased human pressure (Clausnitzer *et al.*, 2009), and climate change (Hassall and Thompson, 2008). For instance, the population of *Orthetrum coerulescens* declined between 2004 and 2007 due to severe drought during such periods (Herzog and Hadrys, 2017).

Low latitude areas, including the tropics, hold the highest diversity and abundance of Odonata due to favorable tropical temperatures (Wahizatul-Afzan *et al.*, 2006; Lancaster & Downes, 2013). One of the countries located in the tropical region is the Philippines, an archipelago considered one of the biodiversity hotspots in the world (Myers *et al.*,2000). A remarkable 60% of the 309 species of Odonata in this country are found to be endemic (Hämäläinen & Müller, 1997; Kalkman *et al.*, 2008) attributed to the country's climate and location which is situated between two distinct biogeographic regions, with Palawan as part of Sundaland and the remaining oceanic Philippines belonging to Wallacea (Villanueva *et al.*, 2011).

Within the Philippine archipelago, Mindanao has 140 known species of Odonata (Villanueva and Cahilog, 2013). Recent odonatological surveys have been done in different areas of Mindanao such as Surigao del Sur (Quisil *et al.*, 2013), Zamboanga del Sur (Cayasan *et al.*, 2013), Cagayan de Oro and Bukidnon (Jomoc *et al.*, 2013), Bega watershed, Agusan del Sur (Nuñeza *et al.*, 2015), Davao Oriental (Villanueva and Mohagan, 2010; Villanueva, 2011a),

^{*}Corresponding Author's E-mail: olgamnuneza@yahoo.com 280

Ramos et al.

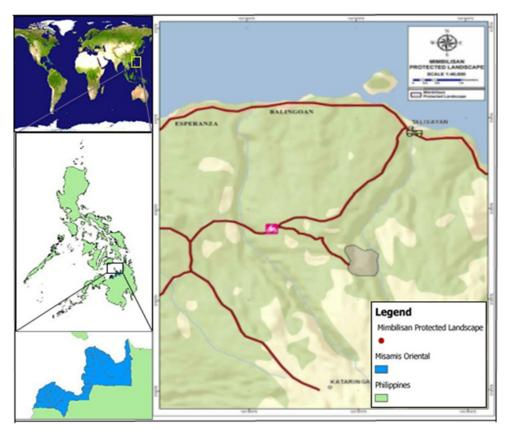


Figure 1. Map of the the world (Sokolowsky, 2004) showing the Philippines, province of Misamis Oriental (philgis.org, 2018), and location of the study area (Biodiversity Management Bureau, 2015).

Compostela Valley Province (Medina, *et al.*, 2013), Siargao and Bucas Grande Islands (Villanueva, 2011b), Sultan Naga Dimaporo, Lanao del Norte (Yapac *et al.*, 2016), Lanao del Sur (Malawani *et al.*, 2014; Dimapinto *et al.*, 2015), Talaingod, Davao del Norte (Villanueva and Cahilog, 2013) and Tawi-tawi, Sanga-sanga, and Jolo Islands (Villanueva and Cahilog, 2012).

Despite the many surveys in different areas on Mindanao, some parts of this major island group are still poorly explored. For instance, there are no available data on Odonata in Mimbilisan Protected Landscape (MPL). Located in Balingoan, Misamis Oriental, the 66.515hectare protected area is characterized by a forest and water retentive aquifers, thus functions as a watershed (Biodiversity Management Bureau, 2015). The present study provides a baseline record of Odonata species in the area and primarily aimed to determine the Odonata species diversity in Mimbilisan Protected Landscape.

MATERIALS AND METHODS

Study Area

This study was conducted in Mimbilisan Protected Landscape (MPL), which is situated in Barangay Mapua of Balingoan, Misamis Oriental, Philippines (Figure 1). Mimbilisan Protected Landscape is outlined like a gorge in between two mountainous forests with a freshwater body (Mindocdocan Creek) present at its base (Biodiversity Management Bureau, 2015).

Sampling Sites

Site 1, *Riparian Area (forest stream)*, was established at 08°56.574' North; 124°52.059' East to 08°56.924'

North; 124°52.062' East at an elevation of 350-450 meters above sea level (masl). Direct sunlight penetrated the area due to open canopy. The site was dry because the water flow was redirected for community use, thus revealing large rocks. Temporary water bodies and shallow slow-flowing or stagnant water pools were observed in the area. Various macrophytes including algae, were present in the aquatic bodies. Substrates were mainly covered with moss (*Bryophyta* sp.), especially near water pools.

Emergent tree taxa include 'magkuno' (Xanthostemon verdugonianus) and 'lauan' (Shorea sp.). Canopy tree taxa include Dracontomelon dao, Bosscheria minahassae, and "barobo" (Diplodiscus paniculatus). The canopy epiphytes present include moss, vines, and ferns. Understory plants include bamboo, "salin-ubod" (Ficus benjamina), "hanopol" (Poikilospermum suaveolens), Clerodendrum paniculatum, Alocasia princeps, Aglaonema nitidum, "gabi," Pandanus yvanii, and Cheilocostus speciosus. The ground cover plants include ferns, plants locally called "iskobia", "dagom-dagom" and "dalili" (Schismatoglottis calyptrata). Fruit-bearing tree taxa include Artocarpus odoratissimus, Artocarpus heterophyllus, Lansium parasiticum, and 'balingbing' (Averrhoa carambola). Musa sp. is the fruit-bearing plant observed. There was a rare density of grasses and sedges present along the stream trail. Natural tree fall was the only on-site disturbance observed.

Site 2, *Mixed Dipterocarp Forest*, was located 8°56.820' North and 124°52.042' East at an elevation of 415-465 masl. This forested site is characterized by secondary vegetation. Canopy cover density was thick

enough allowing small amount of diffused sunlight to pass through. The emergent tree was 'lauan' (Shorea sp.). Canopy tree taxa include red lauan (Shorea negrosensis), white lauan (Shorea contorta), narra (Pterocarpus indicus), mahogany (Swietenia mahogani), "dao" (Dracontomelon dao), "tobog" (Artocarpus sericarpus), and "kayakaya" (Ficus gul). Understory plants (Family include rattan Arecaceae), "mantawasi" (Costus igneus), and "pugahan" (Caryota mitis). Canopy vines were present. Ground cover plants include "dalili" (Schismatoglottis calyptrata) and ferns. *Ficus* density was rarely observed. Fruit-bearing plants include Musa sp. and Cocos nucifera. Leaf litter cover was approximately 2cm thick. Soil type is clay. Fallen logs and dead twigs were observed. Presence of humanmade trails indicates that the site can be utilized as an accessible path to reach the forest stream at the base of the gorge, thus contributes to disturbance. The distance from anthropogenic disturbance (location of camping site) was 400 meters away from the site.

Site 3, Mixed Dipterocarp Forest with a water source, was situated 08'56.913' North and 124'52.109' East at an elevation of 430-485 masl. The location is across Site 2 and characterized by secondary vegetation. Diffused sunlight can only pass through the forest canopy. Huge water pipes that extend to the community area for water distribution were present. The ground was wet due to water seepages. The slightly-sloped ground causes the water to run down then accumulates at one point to form a mini waterfall. The emergent tree was "lauan" (Shorea sp.). Understory plants in the area include "barobo" (Diplodiscus paniculatus), rattan (Family Arecaceae), Daemonorops ochrolepis, Calamus caryota, and Calamus mitis. Canopy tree taxa include red lauan (Shorea negrosensis), white lauan (Shorea "tanguile" contorta), (Shorea polysperma), "lagaklak" (Dipterocarpus valida), and salin-ubod (Ficus benjamina). "Dalili" Schismatoglottis calyptrata was the dominant ground cover plant present. Leaf litter cover was about 1cm in depth. Moss was also common in the area. Fallen logs and dead twigs were observed. Soil type is clay. Exposed rocks were moderately present. The area can be utilized as a pathway trekked by some locals to reach the neighboring agroecosystem site. The agroecosystem site was planted with coconut (Cocos nucifera) and coffee (Coffea sp.).

Collection, Processing, and Identification of Samples

Field sampling was conducted from July 18 to July 27, 2017. Sampling activity commenced at 1000 hours and ended at 1500 hours for a total of 89 person-hours. Sweep netting (Subramanian, 2005) and hand-picking methods were utilized in collecting the specimens (Quisil *et al.*, 2013). Photographs of the sampling sites and specimens were taken during sampling. Distribution of Odonata in the study area and sex of specimens were also recorded.

Representative specimens were placed separately in an empty white paper triangular envelope with their wings folded over the back (Mapiot *et al.*, 2013; Jomoc *et al.*, 2013). However, pairs that were caught in tandem were placed in the same paper triangular envelope (Cayasan *et al.*, 2013). A cotton ball soaked in ethyl acetate was used to kill the specimens and stop their metabolism (Jomoc *et al.*, 2013). Suffocation takes around 5 to 10 minutes, depending on the size of the captured specimen (Nuñeza *et al.*, 2015). Preservation was done by submerging the dragonflies in acetone for about 24 hours and 12 hours for damselflies using an air-tight container (Aspacio *et al.*, 2013; Mapiot *et al.*, 2013). After preservation, specimens were air-dried and placed in a new paper triangular envelope with a label (Mapiot *et al.*, 2013; Quisil *et al.*, 2013; Aspacio *et al.*, 2013). Dried specimens were sorted according to the site of collection and kept in separate sturdy plastic containers without packing them tightly (Mapiot *et al.*, 2013; Quisil *et al.*, 2013). Naphthalene balls were added to the container to prevent the entry of other insects that may cause deterioration to the samples (Cayasan *et al.*, 2013). The plastic containers were placed in a cool and dry place (Mapi-ot *et al.*, 2013).

Samples were identified by the third author. The conservation status of each species was checked using the IUCN Red List of Threatened Species (IUCN, 2017).

Conservation status, distribution, and biodiversity indices

Distribution and conservation status of Odonata species was determined using published studies and IUCN Red List of Threatened Species (IUCN, 2017). Percent endemism was calculated. Biodiversity indices were computed using PAST version 2.17c software (Hammer, *et al.*, 2001).

RESULTS AND DISCUSSION

Species Composition, Relative Abundance, and Conservation Status

One hundred seventy-six individuals were documented comprising 27 species of Odonata, where 13 species belong to suborder Anisoptera (dragonflies) representing 10 genera in four families and 14 species belong to suborder Zygoptera (damselflies) representing eight genera in six families (Table 1). Orthetrum pruinosum clelia was the most abundant (11.36%) Anisoptera species was recorded in all sampling sites. This species was also recorded to be abundant in the study of Malawani et al. (2014) in Lanao del Sur. The abundance of this species is associated with aquatic pools (Sharma, 2010), which are present in sampling site 1. On the other hand, Risiocnemis appendiculata was the most relatively abundant (16.48%) zygopteran, which was observed in all sampling sites. This species was also recorded abundant in San Agustin and Lanuza, Surigao del Sur (Quisil et al., 2013), but least abundant in Bega Watershed, Agusan del Sur (Nuñeza et al., 2015).

Furthermore, five species (Anax panybeus, Macromidia samal, Diplacodes trivialis, Pseudagrion buenafei, and Euphaea amphicyana) were represented by only a single individual, thus recorded with the lowest relative abundance. The low abundance of these species might be due to the sampling method employed in this study, which was opportunistic and active by the use of sweep-netting and hand-picking techniques. According to Dalzochio et al. (2011), active sampling of adult Odonata can lead to an increased probability of documenting vagrant species of low abundance such as rare species. In contrast to other studies, Diplacodes trivialis was found to be abundant in the deciduous forest of Thoothukudi District, Tamil Nadu, South India (Kannagi et al., 2016). In Mindanao, D. trivialis was abundant in selected areas of Misamis Occidental (Mapiot et al., 2013), Lanao del Sur (Dimapinto et al., 2015), and Mt. Pinukis and Mt. Gimamaw, Zamboanga del Sur (Yuto *et al.*, 2015).

Eleven dragonfly species and two damselfly species were evaluated to belong to the Least Concern

Table 1	. Species	composition,	distribution,	conservation status,	and rela	ative abund	lance of Od	onata

	Geograph-	Conserva-	Ripari-		ed Area		
Taxon	ic Distribu- tion	tion Status (IUCN, 2017)	an Area Forest Stream (Site 1)	Mixed Dipterocarp Forest (Site 2)	Mixed Dip- terocarp Forest with water sources (Site 3)	TOTAL	
		Suborder	F Anisoptera	F	F	F	RA
Anax panybeus (Hagen, 1867)	0	LC	18	0	0	1	0.57
Idionyx philippa (Ris, 1912)	PE	LC	29	0	10	3	1.70
Macromidia samal (Needham & Gyger, 1937)	PE	LC	0	T(1♀)	0	1	0.57
Heliogomphus bakeri (Laidlaw, 1925)	PE	LC	2්	0	0	2	1.14
Agrionoptera insignis (Rambur, 1842)	0	LC	28	0	0	2	1.14
Diplacina bolivari (Selys, 1882)	PE	NE	1♂;2♀	0	1♀	4	2.27
Diplacodes trivialis (Rambur, 1842)	0	LC	19	0	0	1	0.57
Neurothemis ramburii ram- burii (Brauer, 1868)	0	LC	4්	0	0	4	2.27
Neurothemis terminata termi- nata (Ris, 1911)	0	LC	13;19	0	0	2	1.14
Orthetrum pruinosum clelia (Selys, 1878)	0	LC	19 ♂;1♀	0	0	20	11.36
Trithemis adelpha (Selys, 1878)	0	NE	2්	0	0	2	1.14
Trithemis aurora (Burmeister, 1839)	0	LC	2්	0	0	2	1.14
Trithemis festiva (Rambur, 1842)	0	LC	6♂;4♀	0	18	11	6.25
Rhinocypha colorata (Hagen			Zygoptera				
in Selys, 1869)	PE	NE	13♂;4♀	0	0	17	9.66
Rhinocypha turconii (Selys, 1891)	PE	NE	6්	0	0	6	3.41
Pseudagrion buenafei (Müller, 1996)	MIE	NE	18	0	0	1	0.57
Pseudagrion pilidorsum pi- lidorsum (Brauer, 1868)	0	NE	8♂;6♀	0	0	14	7.95
Teinobasis annamaijae (Hämäläinen & Müller, 1989)	PE	NE	9♂;2♀	0	0	11	6.25
Euphaea amphicyana (Ris, 1930)	PE	LC	18	0	0	1	0.57
Coeliccia dinocerus (Laidlaw, 1925)	PE	NE	8♂;3♀	0	0	11	6.25
Risiocnemis appendiculata (Brauer, 1868)	PE	NE	6්	2♂;2♀	13♂;6♀	29	16.48
Risiocnemis atripes (Needham & Gyger, 1941)	MIE	LC	1∂;2♀	0	0	3	1.70
Risiocnemis flammea (Selys, 1882)	PE	NE	0	13	3්	4	2.27
Risiocnemis fuligifrons (Hämäläinen, 1991)	PE	NE	0	0	6♂;5♀	11	6.25
Risiocnemis tendipes (Needham & Gyger, 1941)	MIE	NE	13	18	3♂;1♀	6	3.41
Drepanosticta clados (van Tol, 2005)	MIE	NE	13	0	2්	3	1.70
Prodasineura integra (Selys, 1882)	PE	NE	3♂;1♀	0	0	4	2.27
Total Number of Individuals Total Number of Species			127 24	7 4	<u>42</u> 8	176 27	
Relative Abundance			72.16	3.98	23.86	21	
Total Number of Endemics			14	4	7	17	
Endemism			82.35	23.53	41.18	62.96	

Legend- O: Oriental; PE: Philippine Endemic; MIE: Mindanao Island Endemic; LC: Least Concern; NE: Not evaluated; F: Frequency; RA: Relative Abundance; T: Teneral specimen; \Im : Male specimen; \Im : Female specimen.

status. Species under the Least Concern (LC) category include widespread and abundant taxa and do not qualify for Critically Endangered, Endangered, Vulnerable, or Near Threatened categories (IUCN Standards and Petitions Subcommittee, 2010). The remaining Odonata species shown in the table are labeled 'Not Evaluated' (N.E), which means that they have not yet been assessed by the IUCN Red List.

Libellulidae was the most dominant and diverse family of dragonflies in this study (Figure 2). Libellulidae is one of the largest and most diverse families in order Odonata with 143 genera and 1,012 species (Kalkman *et al.*, 2008). Species belonging to this family are characterized often by colored or patterned wings (Ware *et al.*, 2007). They exist in almost every type of habitat and dominate the unshaded habitats with stagnant water (Koneri *et al.*, 2017). Furthermore, the dominance of Libellulidae was exemplified in the study of Neog and Rajkhowa (2016), where all species recorded only belong to Family Libellulidae.

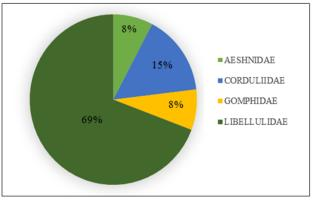


Figure 2. Percentage composition of Dragonfly (Anisoptera) families in Mimbilisan Protected Landscape

Family Platycnemididae was the most represented damselfly family in this study (Figure 3). According to Kalkman *et al.* (2008), there are 130 species in the Oriental biogeographic region and 210 species in the entire world that belong to family Platycnemididae. Species belonging to this family are often observed in streams with slow water flow (Dudgeon, 1999).

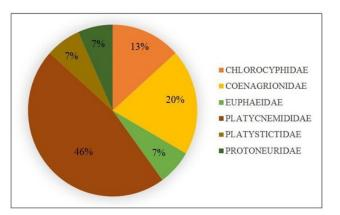


Figure 3. Percentage composition of Damselfly (Zygoptera) families in Mimbilisan Protected Landscape.

Species Endemism

Seventeen species (62.96%) were recorded as Philippine endemic, including five species (*Pseudagrion buenafei*, *Risiocnemis atripes*, *Risiocnemis fuligifrons*, *Risiocnemis tendipes*, and *Drepanosticta clados*) that are only found on Mindanao Island. This proportion of recorded endemic species is similar to the previous findings of Nuñeza *et al.* (2015) conducted in Bega Watershed, Agusan del Sur.

Figure 4 shows the endemism of odonata across sampling sites. The highest endemism was recorded in Site 1, with 14 endemics and 10 Oriental species. Most of the endemic species (n=11) in the forest stream (Site 1) belong to Order Zygoptera. According to Harisha and Hosetti (2017), the presence of damselflies could be due to the presence of shade provided by trees around the aquatic bodies, which covers their habitat and also to the existence of aquatic vegetation. Most of the Oriental species (n=9) observed in this study were dragonflies found in Site 1, which has an open canopy providing high light intensity. Seidu *et al.* (2017) noted that Anisoptera species, especially belonging to Family Aeshnidae and Libellulidae need more open areas or habitats for thermoregulation.

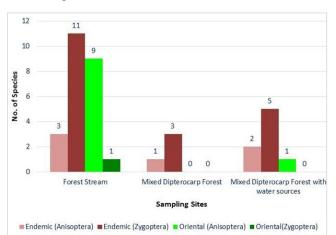


Figure 4. Endemism of Odonata species across sampling sites.

Site 2 had four species which are all endemic. Seven out of eight species in Site 3 are all endemic. Endemic species observed in this study inhabit both forested (Sites 2 and 3) and riparian (Site 1) sites. Studies suggest that endemic species of Odonata occur largely limited to forested and less disturbed habitats (Mapiot and Enguito, 2014; Yapac *et al.*, 2016; Luke *et al.*, 2017). Furthermore, Caparoso *et al.* (2016) noted that endemic species are found in tributaries and water sources with adequate vegetation and pristine waters.

The number of endemic species recorded was higher in suborder Zygoptera (92.86%) compared to suborder Anisoptera (30.77%). Higher endemism of damselflies compared to dragonflies was also observed in the studies of Villanueva and Mohagan (2010), Cayasan *et al.* (2013), Medina *et al.* (2013), Malawani *et al.* (2014), and Nuñeza *et al.* (2015). Numerous species of Zygoptera require shaded and pristine forest environment (Oppel, 2005) since they have small, delicate, and thin bodies, which probably make them susceptible to overheating and dehydration (De Oliveira-Junior *et al.*, 2015). In contrast, the shaded environment is not suitable for most species of Anisoptera because they need to

Ramos et al.

Taxon	Riparian Area	Forested Area	
	S 1	S2	S3
Anax panybeus (Hagen, 1867)			
Idionyx Philippa (Ris, 1912)			
Macromidia samal (Needham & Gyger, 1937)			
Heliogomphus bakeri (Laidlaw, 1925)			
Agrionoptera insignis (Rambur, 1842)			
Diplacina bolivari (Selys, 1882)			
Diplacodes trivialis (Rambur, 1842)			
Neurothemis ramburii ramburii (Brauer, 1868)			
Neurothemis terminata terminata (Ris, 1911)			
Orthetrum pruinosum clelia (Selys, 1878)			
Trithemis adelpha (Selys, 1878)			
Trithemis aurora (Burmeister, 1839)			
Trithemis festiva (Rambur, 1842)			
Rhinocypha colorata (Hagen in Selys, 1869)			
Rhinocypha turconii (Selys, 1891)			
Pseudagrion buenafei (Müller, 1996)			
Pseudagrion pilidorsum pilidorsum (Brauer, 1868)			
Teinobasis annamaijae (Hämäläinen & Müller, 1989)			
Euphaea amphicyana (Ris, 1930)			
Coeliccia dinocerus (Laidlaw, 1925)			
Risiocnemis appendiculata (Brauer, 1868)			
Risiocnemis atripes (Needham & Gyger, 1941)			
Risiocnemis flammea (Selys, 1882)			
Risiocnemis fuligifrons (Hämäläinen, 1991)			
Risiocnemis tendipes (Needham & Gyger, 1941)			
Drepanosticta clados (van Tol, 2005)			
Prodasineura integra (Selys, 1882)			

*S- sampling site

thermoregulate under direct sunlight exposure (Oppel, 2005). Also, zygopterans have greater habitat specialization compared to anisopterans (Corbet, 1999; Corbet and May, 2008) because Anisoptera is more tolerant of diverse environmental conditions and has greater dispersal ability (Tscharntke *et al.*, 2002; Mendes *et al.*, 2015).

Species Distribution

Table 2 shows that all Anisoptera species appeared in the riparian site (Site 1) except for an immature adult (teneral) of Macromidia samal, which was found in Site 2. According to Villanueva (2009d), Macromidia samal is known from Luzon, Negros, Mindoro, Mindanao, and Dinagat Islands. It is associated with well-forested habitats (Villanueva, 2009d). Idionyx philippa, Diplacina bolivari, and Trithemis festiva were seen not only in Site 1 but also in Site 3. I. philippa can be encountered in shaded montane forests near or at some distance of aquatic bodies (Villanueva, 2009a). Diplacina species, including D. bolivari thrive in forested areas (Villanueva, 2009b) or near water sources with few vegetated parts (Medina et al., 2015) and less disturbed habitat (Yapac et al., 2016). T. festiva was found in riparian and forested habitats in the study of Nuñeza et al. (2015).

Despite the preference of most zygopteran species to shaded habitats, some damselfly species were observed to occur only in open habitat. *Rhinocypha* colorata, *Rhinocypha turconii*, *Pseudagrion pilidorsum* pilidorsum, *Pseudagrion buenafei*, *Teinobasis* annamaijae, Euphaea amphicyana, Coeliccia dinocerus, Risiocnemis atripes, and Prodasineura integra were observed only in Site 1. According to Villanueva (2009b, 2009c), *Rhinocypha colorata* and *Euphaea amphicyana* prefer forested streams, creeks, and rivers with open spaces. Also, *Pseudagrion pilidorsum pilidorsum* can also be found in open ecosystems (Caparoso *et al.*, 2016).

Ristocnemis appendiculata and Ristocnemis tendipes were found in all sites. R. appendiculata was observed to be the most widely distributed member of its genus in the Greater Mindanao biogeographic region (Villanueva, 2011a). Moreover, R. appendiculata is found in pristine sites (Caparoso et al., 2016). Ristocnemis tendipes is widespread on Mindanao Island (Gassmann and Hämäläinen, 2002). It was observed that Ristocnemis species (R. appendiculata, R. flammea, R. fuligifrons, and R. tendipes) recorded in this study dominated Site 3. Ristocnemis species has an affinity to small flowing waters (Hämäläinen, 1991) and shady forest environment (Gassmann and Hämäläinen, 2002) which characterized Site 3.

Sex Composition of Odonata in Mimbilisan Protected Landscape

Figure 5 shows the sex composition of Odonata individuals in Mimbilisan Protected Landscape. The number of male individuals was observed to be higher compared to female individuals in all sampling sites.

The numerical prevalence of males in adult Odonata compared to females was observed in various studies. Stoks (2001) formulated several hypotheses on male-biased sex ratio of mature damselfly population based on *Lestes sponsa* species. Male-biased sex ratio may be due to: (1) male-biased sex ratio at emergence; (2) male and females may not emerge synchronously; (3) females have longer maturation period; (4) immature females have higher foraging rates than immature males

Table 3. Biodiversity indices of the three sampling sites in Mimbilisan Protected Landscar	pe.

	Riparian Area	Forested Area	
	Forest Stream	Mixed Dipterocarp Forest	Mixed Dipterocarp Forest with water sources
Species Richness (S)	24	5	9
Shannon-Weiner (H')	2.732	1.475	1.776
Evenness (E)	0.6399	0.8743	0.6565

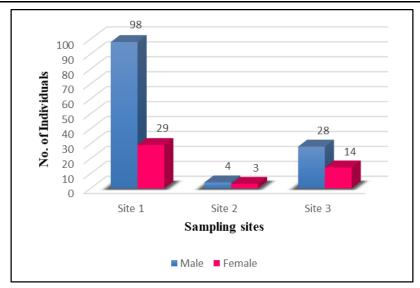


Figure 5. Sex composition of Odonata species in Mimbilisan Protected Landscape.

due to increasing mass during maturation, thus increasing their vulnerability to predators; and (5) mature females have lower survival probabilities. Kéry and Juillerat (2004), using the capture-recapture method on an Anisoptera species, *Orthetrum coerulescens*, observed that there were more males compared to females only when the temperature was increasing, and recapture rates were done on a 5-day interval.

Biodiversity Indices

As shown in Table 3, the highest species richness (S=24) was recorded in the forest stream (Site 1) while lowest in Site 2 (S=4). Species richness of Odonata is affected by several factors. The study of Ball-Damerow et al. (2014) reported that sites with high canopy cover have a low richness of Odonata species. Low species richness in Sites 2 and 3 could be attributed to disturbances such as the presence of human-made trails in both sites. In the study of De Oliveira-Junior et al. (2017), species richness of Odonata in aquatic systems is more likely to increase in environments that are less disturbed and more heterogeneous. This is due to a greater number of resources and habitat availability these kinds of environments have to offer (Dias-Silva et al., 2010). For instance, species richness and local abundance of odonata increase with large variety of natural habitats compared to homogenous habitats such as tree monoculture (Samways and Steytler, 1996). Disturbances to the environment lead to loss or fragmentation of a specific resource which heavily affects specialists (e.g., endemic or rare species) than species adapted to a wide range of environmental conditions (generalists) (Korkeamäki and Suhonen, 2002; Miller et al., 2015), thus decreasing species richness. For instance, disturbances in the forest might result in the disappearance of forest-dwelling odonata species; hence, only generalist

and tolerant species persist (Clausnitzer, 2003). Species belonging to Families Platystictidae, Platycnemididae, and Protoneuridae are considered habitat specialists, which thrive in forested habitat, especially mixed dipterocarp and swamp forests (Chovanec and Raab, 1997). The abovementioned specialist species are all endemic, as observed in this study, and mostly found in sampling sites associated with mixed dipterocarp and riparian vegetation.

Shannon-Wiener values of >3.0 are considered high diversity, moderate diversity for values 1.0<3.0, and low diversity for values<1.0 (Richardson,1977). Moderate diversity was recorded in all sites. Moderate diversity is associated with primary-secondary forests and clean aquatic systems (Cayasan et al., 2013; Nuñeza et al., 2015). Determining Odonata diversity and distribution is mainly influenced by microhabitats with high heterogeneity of vegetation (Watanabe et al., 2004). The type and structure of vegetation may correspond to specific requirements of a certain life stage of Odonata species (Remsburg and Turner, 2009). Together with vegetation, the presence of macrophytes in aquatic bodies also influences Odonata diversity since it affects larval assemblages (Remsburg and Turner, 2009). Furthermore, water quality is another crucial factor that affects diversity such that good water quality results in high diversity (Koneri et al., 2017).

All sampling sites in Mimbilisan Protected Landscape had a high evenness of Odonata species. Each site had no dominant species.

CONCLUSION

Odonata documented in Mimbilisan Protected Landscape (MPL) comprised 27 species belonging to 10 families and 18 genera. *Orthetrum pruinosum clelia* and

Risiocnemis appendiculata were the most abundant dragonfly and damselfly species recorded across sampling sites, respectively. Risiocnemis appendiculata and Risiocnemis tendipes were distributed in all sampling sites. Most species are of the least concern status. High endemism of 17 species (62.96%) and richness (S=27) of Odonata in the area was associated with high heterogeneity of habitats and minimal disturbance. More male specimens were documented in all sites. All sites had moderate diversity with the forest stream (Site 1) showing the highest diversity (H'=2.732) due to Odonata's direct exposure to sunlight and the presence of diverse vegetation and aquatic bodies that meet the requirements of most dragonfly and damselfly species alike. All sampling sites revealed even distribution of Odonata. High endemism and moderate diversity of Odonata species present in the sampling sites serve as an indicator that Mimbilisan Protected Landscape is a healthy site despite the occurrence of some disturbances.

ACKNOWLEDGMENT

This work was supported by the Office of the Vice-Chancellor for Research and Extension and the Premier Research Institute of Science and Mathematics, Mindanao State University-Iligan Institute of Technology, Iligan City, Philippines. We also acknowledge the Protected Area Management Board (PAMB) and the Protected Area Supt. of Mimbilisan Protected Landscape, the Department of Environment and Natural Resources Reg. 10, the CENRO Gingoog, and the barangay captain of Barangay Mapua for providing us the necessary permits and logistical support.

REFERENCES

- Acharjee, B. K., Karzee L. 2016. A checklist of dragonfly (Odonata: Anisoptera) diversity in the campus of University Of Science And Technology, Meghalaya (USTM), Ri Bhoi district, Meghalaya, India. Journal of Entomology and Zoology Studies 4(3): 124-127.
- Aspacio, K. T., Yuto, C. M., Nuñeza, O. M., Villanueva, R. J. T. 2013. Species diversity of Odonata in selected areas of Buru-un, Iligan City and Tubod, Lanao del Norte, Philippines. *Animal Biology & Animal Husbandry - International Journal of the Bioflux Society* 5(2):145-155.
- Ball-Damerow, J. E., M'Gonigle, L. K., Resh V. H. 2014. Local and regional factors influencing assemblages of dragonflies and damselflies (Odonata) in California and Nevada. *Journal Insect Conservation* 18:1027-1036.
- Biodiversity Management Bureau. 2015. *Guidebook to Protected Areas of the Philippines*. Biodiversity Management Bureau – Department of Environment and Natural Resources. Philippines. 100pp.
- Bybee, S., Córdoba-Aguilar, A., Catherine-Duryea, M., Futahashi R., Hansson, B., Lorenzo-Carballa, M., Schilder, R., Stoks, R., Suvorov, A., Svensson, E. I., Swaegers, J., Takahashi, Y., Watts, P. C., Wellenreuther, M. 2016. Odonata (dragonflies and damselflies) as a bridge between ecology and evolutionary genomics. *Frontiers in Zoology* 13(1): 46.
- Caparoso, K. R., Medina M. N. D., Jumawan, K. M., Villanueva, R. J. T. 2016. Species composition and status of odonatan in Malabog, Paquibato District, Davao City, Philippines. University of Mindanao Multidisciplinary Research Journal 1(2):158-163.

- Catling, P. M. 2005. A potential for the use of dragonfly (Odonata) diversity as a bioindicator of the efficiency of sewage lagoons. *Canadian Field-Naturalist* 119(2): 233-236.
- Cayasan, R., Limitares, D., Gomid, J., Nuňeza, O., Villanueva, R. J. T. 2013. Species richness of Odonata in selected freshwater systems in Zamboanga del Sur, Philippines. Aquaculture, Aquarium, Conservation, and Legislation - International Journal of the Bioflux Society 6(4):378-393.
- Chovanec, A., Raab, R. 1997. Dragonflies (Insecta, Odonata) and the ecological status of newly created wetland: Example for long term bioindication programmes. *Limnologica* 27:381 392.
- Clausnitzer, V. 2003. Dragonfly communities in coastal habitats of Kenya: indication of biotope quality and the need of conservation measures. *Biodiversity Conservation* 12:333–56.
- Clausnitzer, V., Kalkman, V. J., Dijkstra, K. D. B., Ram, M., Collen, B., Baillie, J. E. M., Bedjanic, M., Darwall, W. R. T., Dow, R., Hawking, J., Karube, H., Malikova, E., Paulson, P., Schütte, K., Suhling, F., Villanueva, R. J. T., Ellenrieder, N., Wilson, K. 2009. Odonata enter the biodiversity crisis debate: The first global assessment of an insect group. *Biological Conservation* 142(8):1864-1869.
- Corbet, P. S. 1999. Dragonflies: Behavior and Ecology of Odonata. Ithaca, New York: Comstock Publishing Associates, Cornell University Press. 864pp.
- Corbet, P. S., May, M. L. 2008. Fliers and perchers among Odonata: dichotomy or multidimensional continuum? A provisional reappraisal. *International Journal of Odonatology* 11:155-171.
- Dalzochio, M. S., Costa, J. M., Uchôa, M. A. 2011. Diversity of Odonata (Insecta) in lotic systems from Serra da Bodoquena, Mato Grosso do Sul State, Brazil. *Revista Brasileira de Entomologia* 55(1):88–94.
- De Oliveira-Junior, JMB., Shimano, Y., Gardner, T. A., Hughes, R. M., de Marco Júnior, P., Juen, L. 2015. Neotropical dragonflies (Insecta: Odonata) as indicators of ecological condition of small streams in the eastern Amazon. *Austral Ecology* 40:733-744.
- De Oliveira-Junior, J. M. B., de Marco Júnior, P., Dias-Silva, K., Leitão, R. P., Leal, C. G., Pompeu, P. S., Gardner, T. A., Hughes, R. M., Juen, L. 2017. Effects of human disturbance and riparian conditions on Odonata (Insecta) assemblages in eastern Amazon basin streams. *Limnologica* 66:31-39.
- Dias-Silva, K., Cabette, H. S. R., Juen, L., Jr De Marco, P. 2010. The influence of habitat integrity and physical -chemical water variables on the structure of aquatic and semi-aquatic Heteroptera. *Zoologia* (Curitiba) 27(6): 918-930.
- Dimapinto, F. A. Nuñeza, O. M., Villanueva, R. J. T. 2015. Species diversity of adult odonatan in selected areas of Lanao del Sur, Philippines. *Journal of Biodiversity and Environmental Sciences* 6(5):200-210.
- Dudgeon, D. 1999. Tropical Asian Streams: Zoobenthos, Ecology and *Conservation*. Hong Kong University Press. 844pp.
- Garrison, R. W., van Ellenrieder, N., Louton, J. A. 2006. Dragonfly Genera of the New World: An illustrated and annotated key to the anisoptera. USA: The Johns Hopkins University Press.384pp.
- Gassmann, D., Hämäläinen, M. 2002. A revision of the Philippine subgenus *Risiocnemis* (*Igneocnemis*) Hämäläinen (Odonata: Platycnemididae). *Tijdschrift* voor Entomologie 145(2):213-266.
- Hämäläinen, M. 1991. The Philippine genus *Risiocnemis* Cowley (Zygoptera: Platycnemididae). 1. Subgenus

Risiocnemis. Odonatologica 20(2):151-194.

- Hämäläinen, M., Müller, R. A.1997. Synopsis of Philippine Odonata, with list of Species recorded from Forty Islands. *Odonatologica* 26:249-315.
- Hammer, Ø., Harper, D. A. T., Ryan, P. D. 2001. PAST: Paleontological Statistics software package for education and data analysis. *Palaeontologia Electronica* 4(1):1-9.
- Harisha, M. N., Hosetti, B. B. 2017. Status, diversity and conservation threats of odonates in Kundavada Lake, Davanagere district, Karnataka, India. *Journal of Entomology and Zoology Studies* 5(1):312-316.
- Hassall, C., Thompson, D. J. 2008. The impacts of environmental warming on Odonata: a review. *International Journal of Odonatology* 11(2):131-153.
- Herzog, R., Hadrys, H. 2017. Long-term genetic monitoring of a riverine dragonfly, *Orthetrum coerulescens* (Odonata: Libellulidae): Direct anthropogenic impact versus climate change effects. *PLoS ONE* 12 (5):e0178014.
- IUCN. 2017. The IUCN Red List of Threatened Species. Version 2017-3. http://www.iucnredlist.org
- Jomoc, D., Flores, R. C., Nuñeza, O. M., Villanueva R. J. T. 2013. Species richness of Odonata in selected wetland areas of Cagayan de Oro and Bukidnon, Philippines. Aquaculture, Aquarium, Conservation & Legislation - International Journal of the Bioflux Society 6(6):560-570.
- Kalkman, V. J., Clausnitzer, V., Dijkstra, K. D. B., Orr, A. G., Paulson, D. R., van Tol, J. 2008. Global diversity of dragonflies (Odonata) in freshwater. *Hydrobi*ologia 595:351–363.
- Kannagi, A., Sivakumar, V., Santhi, V. 2016. Diversity of Dragonflies (Insecta: Odonata) in a Deciduous Forest of Thoothukudi District, Tamil Nadu, South India. *International Journal of Environmental Protection and Policy* 4(3): 58-63.
- Kéry, M., Juillerat, L. 2004. Sex ratio estimation and survival analysis for Orthetrum coerulescens (Odonata, Libellulidae). Canadian Journal of Zoology 82:399-406.
- Koneri, R., Nangoy, M. J., Tallei, S., Tallei, T. E. 2017. Diversity and community composition of dragonfly (Insecta: Odonata) in Tangkoko, Nature Reserve, North Sulawesi, Indonesia. *Bioscience Research* 14 (1):1-08.
- Korkeamäki, E., Suhonen, J. 2002. Distribution and habitat specialization of species affect local extinction in dragonfly odonatan populations. *Ecography* 25 (4):459-465.
- Koskinen, J. 2015. Dragonfly communities of North Karelian forest lakes and ponds (Unpublished master's thesis). University of Eastern Finland, Joensuu, Finland
- Lancaster, J., Downes, B. J. 2013. Aquatic Entomology. Oxford, United Kingdom: Oxford University Press.
- Luke, S. H., Dow, R. A., Butler, S., Khen, C. V., Aldridg, D. C., Foster, W. A., Turner, E. C. 2017. The impacts of habitat disturbance on adult and larval dragonflies (Odonata) in rainforest streams in Sabah, Malaysian Borneo. *Freshwater Biology* 62:491 –506.
- Malawani, A. D., Ampang-Macabuat, N. M., Nuñeza, O. M., Villanueva, R. J. T. 2014. Odonata of Lanao del Sur, Mindanao, Philippines. *International Research Journal of Biological Sciences* 3(1):42-48.
- Mapi-ot, E. F., Taotao, A. U., Nuñeza, O. M., Villanueva, R. J. T. 2013. Species diversity of adult Odonata in

selected areas from Misamis Occidental Province, Philippines. *Aquaculture, Aquarium, Conservation* & Legislation - International Journal of the Bioflux Society 6(4):421-432.

- Mapi-ot, E. F. Enguito, M. R. 2014. Species richness of adult odonatan in Labo river, Ozamiz City, Philippines. *The Journal of Multidisciplinary Studies* 3 (1):86-99.
- McPeek, M. A. 2008. Ecological factors limiting the distributions and abundances of Odonata. In: Aguilar AC, editor. Dragonflies and Damselflies: Model Organisms for Ecological and Evolutionary Research. Oxford Scholarship Online. DOI:10.1093/ acprof:0s0/9780199230693.001.0001
- Medina, M. N. D., Cabras, A. A., Villanueva, R. J. T. 2013. Odonata Fauna of Compostela Valley Province, Mindanao Island, Philippines. *International Journal of Current Research in Biosciences and Plant biology* 2(10):104-109.
- Medina, M. N. D., Cabras, A. A., Villanueva, R. J. T. 2015. Odonata of Island Garden city of Samal and its relation to other small islands in the Philippines. *International Research Journal of Biological Sciences* 4(9):54-60.
- Mendes, T. P., Cabette, H. S. R., Juen, L. 2015. Setting boundaries: Environmental and spatial effects on odonatan larvae distribution (Insecta). Anais da Academia Brasileira de Ciências 87(1):239-248.
- Miller, J. E. D., Damschen, E. I., Harrison, S. P., Grace, J. B. 2015. Landscape structure affects specialists but not generalists in naturally fragmented grasslands. *Ecology* 96:3323–3331.
- Moore, N. W. 1997. Dragonflies Status Survey and Conservation Action Plan. IUCN/ SSC Odonata Specialist Group. Gland, Switzerland and Cambridge, UK. v+28pp.
- Myers, J., Mittermeier, R. A., Mittermeier, C. G., Fonseca, G. A., Kent, N. 2000. Biodiversity hotspots for conservation priorities. *Nature* 403(6772): 853-858.
- Narender, M., Ahmad, S. A., Pandit, R. S., Wankhade, V.2016. Seasonal variations in diversity and abundance of odonata at Sawanga-Vithoba Lake, India. *Journal of Entomology* 13(5):170-178.
- Neog, N., Rajkhowa, A. C. 2016. Dragon fly diversity in two different ecosystems in and around Assam University, Silchar (Ecoforest and Irongmara). *Journal* of Entomology and Zoology Studies 4(4):184-190.
- Nuñeza, K. J., Nuñeza, O. M., Villanueva, R. J. T. 2015. Species diversity of Odonata in Bega watershed, Agusan del Sur, Philippines. *Journal of Biodiversity* and Environmental Sciences 7(5):69-82.
- Oppel, S. 2005. Habitat associations of an Odonata community in a lower montane rainforest in Papua New Guinea. *International Journal of Odonatology* 8 (2):243-257.
- PhilGIS. 2018. Country vector and raster datasets. Available at: https://www.philgis.org Date accessed: May 8, 2019.
- Quisil, S., Arreza, J., Nuňeza, O., Villanueva, R. J. T. 2013. Species richness of Odonata in Lanuza and San Agustin, Surigao del Sur, Philippines. Advances in Environmental Sciences 5(3):245-260.
- Quisil, J., Nuňeza, O. M., Villanueva R. J. T. 2014. Impact of mine tailings on the species diversity of Odonata fauna in Surigao del Sur, Philippines. *Journal of Biodiversity and Environmental Sciences* 5(1):465-476.
- Raebel, E. M., Merckx, T., Feber, R. E., Riordan, P., Macdonald, D. W., Thompson, D. J. 2011. Identifying

high-quality pond habitats for Odonata in lowland England: implications for agri-environment schemes. *Insect Conservation and Diversity* 5(6): 422-432.

- Rathod. P. P., Manwar, N. A., Pawar, S. S., Raja, I. A. 2012. Diversity and Abundance of Dragonflies and Damselflies (Order - Odonata) in Agro Ecosystems around the Amravati City (M.S.), India in Mansoon Season. *International Journal of Agriculture Inno*vations and Research, 3(1):2278-7844.
- Remsburg, A. J., Turner, M. G. 2009. Aquatic and terrestrial drivers of dragonfly (Odonata) assemblages within and among north-temperate lakes. *Journal of the North American Benthological Society* 28(1):44 –56.
- Richardson, J. L. 1977. Dimensions of Ecology. Williams and Wilkins Co., Baltimore, USA.
- Saha, S. K. 2017. Odonata (Insecta: Odonata) diversity of West Bengal State University Campus; a checklist and pictorial catalogue. *International Journal of Zoology Studies* 2(5):132-138.
- Samways, M. J., Steytler, N. S. 1996. Dragonfly (Odonata) distribution patterns in urban and forest landscapes, and recommendations for riparian management. *Biological Conservation* 78:279-288.
- Sánchez-Herrera, M., Ware, J. L. 2012. Biogeography of Dragonflies and Damselflies: Highly Mobile Predators. In: Stevens L, editor. *Global advances in bi*ogreography. New York, NY: InTech. 374pp
- Seidu, I., Danquah, E., Nsor, C. A., Kwarteng, D. A., Lancaster, L. T. 2017. Odonata community structure and patterns of land use in the Atewa Range Forest Reserve, Eastern Region (Ghana). *International Journal of Odonatology* 20 (3-4):173-189.
- Sharma, G. 2010. Orthetrum pruinosum. The IUCN Red List of Threatened Species 2010: e.T167097A6301540. http://dx.doi.org/10.2305/ IUCN.UK.2010-4.RLTS.T167097A6301540.en
- Silsby, J. 2001. *Dragonflies of the world*. Smithsonian Institution Press. Washington, DC. 216pp.
- Sokolowsky, E. 2004. Blue marble a seamless image mosaic of the Earth (WMS). https:// svs.gsfc.nasa.gov/vis/a000000/a002900/a002915/ index.html.
- Stoks, R. 2001. What causes male-biased sex ratios in mature damselfly populations?. *Ecological Entomolo*gy 26:188-197.
- Subramanian, K. A. 2005. Dragonflies and Damselflies of Peninsular India-A Field Guide. Project Lifescape. Indian Academy of Sciences, Bangalore, India. 118pp.
- Tscharntke, T., Steffan-Dewenter, I., Kruess, A., Thies, C. 2002. Contribution of small habitat fragments to conservation of insect communities of grassland-cropland landscapes. *Ecological Applications* 12 (2):354-363.
- Villanueva, R. J. T. 2009a. *Idionyx philippa*. The IUCN Red List of Threatened Species 2009:e.T169282A6606368.

- Villanueva, R. J. T. 2009b. Dragonflies of Babuyan and Batanes group of islands, Philippines (Insecta: Odonata). *International Dragonfly Fund-Report* 17:1-16.
- Villanueva, R. J. T. 2009c. *Euphaea amphicyana*. The IUCN Red List of Threatened Species 2009: e.T169270A6604816.
- Villanueva, R. J. T. 2009d. *Macromidia samal*. The IUCN Red List of Threatened Species 2009:e.T169283A6606504.http:// dx.doi.org/10.2305/

IUCN.UK.20092.RLTS.T169283A6606504.en.

- Villanueva, R. J. T. 2011a. Odonata fauna of Diomabok Lake and its surroundings, Davao Oriental, Mindanao Island, Philippines. *International Dragonfly Fund–Report* 38:1-29.
- Villanueva, R J T. 2011b. Odonata of Siargao and Bucas Grande islands, The Philippines. International Dragonfly Fund–Report 34:1-25.
- Villanueva, R. J. T, Gapud, V. P., Lin, C. 2011. Drepanosticta leonardi n. sp., (Odonata: Platystictidae) a new damselfly species from Leyte Island, Philippines. Philippine Entomology 25(2): 111-115.
- Villanueva, R. J. T, Mohagan, A. B. 2010. Diversity and status of Odonata across vegetation types in Mt. Hamiguitan Wildlife Sanctuary, Davao Oriental. *Asian Journal of Biodiversity* 1(1):25-35.
- Villanueva, R JT, Cahilog, H. 2012. Notes on a small Odonata collection from Tawi-Tawi, Sanga-Sanga and Jolo islands, Philippines. *International Dragonfly Fund-Report* 55:1-32.
- Villanueva, R. J. T. Cahilog, H. 2013. Small Odonata collection from Talaingod, Davao del Norte, Mindanao Island, Philippines. *International Dragonfly Fund-Report* 59:1-26.
- Wahizatul-Afzan, A., Julia, A., Amirrudin, A. 2006. Diversity and Distribution of Dragonflies (Insecta: Odonata) In Sekayu Recreational Forest, Terengganu. Journal of Sustainability Science and Management 1(2): 97-106.
- Ware, J., May, M., Kjer, K. 2007. Phylogeny of the higher Libelluloidea (Anisoptera: Odonata): an exploration of the most speciose superfamily of dragonflies. *Molecular Phylogenetics and Evolution* 45:289-310.
- Watanabe, M., Matsuoka M., Taguchi, M. 2004. Habitat selection and population parameters of *Sympetrum infuscatum* (Selys) during sexual mature stages in a cool temperate zone of Japan (Anisoptera: Libellulidae). *Odonatologica* 33:169 – 179.
- Yapac, L., Villanueva, R. J. T, Nuñeza, O. M. 2016. Species richness of Odonata in the agricultural area of Sultan Naga Dimaporo, Lanao del Norte, Philippines. Bulletin of Environment, Pharmacology and Life Sciences 5(3): 60-67.
- Yuto, C. M., Nuñeza, O. M., Villanueva, R. J. T. 2015. Species diversity of the odonatofauna of Mts. Pinukis and Gimamaw, Zamboanga del Sur, Philippines. *Journal of Biodiversity and Environmental Sciences* 7(4):135-146.

